## Revista Mexicana de Astronomía y Astrofísica

Revista Mexicana de Astronomía y Astrofísica Universidad Nacional Autónoma de México rmaa@astroscu.unam.mx ISSN (Versión impresa): 0185-1101 MÉXICO

## 2007

J. H. Peña / L. Fox Machado / R. Garrido
UVBY β PHOTOELECTRIC PHOTOMETRY OF NGC 7063
Revista Mexicana de Astronomía y Astrofísica, año/vol. 43, número 002
Universidad Nacional Autónoma de México
Distrito Federal, México
pp. 329-335

Red de Revistas Científicas de América Latina y el Caribe, España y Portugal



## $uvby - \beta$ PHOTOELECTRIC PHOTOMETRY OF NGC 7063

J. H. Peña, L. Fox Machado, and R. Garrido<sup>3</sup>

Received 2007 January 25; accepted 2007 July 3

#### RESUMEN

Mediante fotometría de 75 estrellas en la dirección de NGC 7063 se ha determinado la membresía de algunas estrellas, establecido su distancia (722  $\pm$  105 pc), su edad (log edad de 8.146) y su enrojecimiento ( $E(b-y)=0.091\pm0.039$  mag).

### ABSTRACT

From uvby photometry of 75 stars in the direction of NGC 7063 we were able to determine membership of some stars and fix the distance (722 ± 105 pc), log age (8.146) and reddening  $(E(b-y) = 0.091 \pm 0.039 \text{ mag})$  for the cluster.

# Key Words: OPEN CLUSTERS AND ASSOCIATIONS: INDIVIDUAL (NGC 7063) — TECHNIQUES: PHOTOMETRIC

#### 1. INTRODUCTION

As a continuation of a study of open clusters and their short period variable stars, we now present observations on the cluster NGC 7063. This relatively poorly populated cluster has remained practically unstudied.

Collinder (1931) presented the initial study of NGC 7063 and described a cluster with a diameter of  $8' \times 5'$  which contains only 10 to 12 stars at a distance of 2600 pc. This distance was later modified by Johnson et al. (1961) who determined a reddening of E(B-V) = 0.08 and a distance of 630 pc. UBV measurements of 28 stars were reported by Hoag et al. (1961) and Svoupoulus (1962) found the same reddening and distance, but from spectroscopy he determined the following values for distance and reddening: 660 pc and E(B - V) = 0.05. In 1965 Hoag et al. (1965) gave a new spectral classification for five stars. Schneider (1987) presented  $uvby - \beta$ measurements of 19 stars which were taken from the list of Hoag et al. (1961) with  $B - V \leq 0.4$  and brighter than 12.0 mag. He determined a color excess of  $E(b-y) = 0.062 \pm 0.007$  (which corresponds to E(B-V) = 0.08) and a distance modulus of  $9.01\pm0.09$  or, correspondingly, a distance of  $635\pm30$ pc, in agreement with the previously determined values.

#### 2. OBSERVATIONS

The instrumentation utilized has the advantage that the *uvby* photometry is acquired simultaneously and the N and W filters define H $\beta$  almost simultaneously. These were all taken at the Observatorio Astronómico Nacional, México. The 1.5-m telescope, to which a spectrophotometer was attached, was utilized at all times. The observing seasons were carried out in three runs: August 1986 (66 stars, observers: JHP and R. Garrido); October, 1989 (21 stars on the night of October 28th, observers: R. Peniche and JHP) and July, 2006 (17 stars on the night of July 17th, observer: JHP). In each season the same criteria for the selection of the stars was followed: almost all of the brightest stars up to a magnitude of 12 (the limit of the telescope-photometer system) were observed proceeding outward from the center as defined by the ID chart of Hoag et al. (1961). The observed sample accumulated during the three seasons is practically complete up to the given magnitude.

## 3. DATA ACQUISITION

The procedures of both the observations and the reduction were the same in the three seasons. Each measurement consisted of five ten-second integrations of each star and one ten-second integration of the sky for the *uvby* filters and five ten-second integrations for the narrow and wide filters, with one ten-second integration of the sky. Individual uncertainties were also determined by calculating the standard deviations for each star. The percentage error in each measurement is, of course, a function of both

<sup>&</sup>lt;sup>1</sup>Instituto de Astronomía, Universidad Nacional Autónoma de México, Mexico.

<sup>&</sup>lt;sup>2</sup>Instituto de Astronomía, Universidad Nacional Autónoma de México, Ensenada, B. C., Mexico.

<sup>&</sup>lt;sup>3</sup>Instituto de Astrofísica de Andalucía, Spain.

TABLE 1
ERRORS OF THE 2006 SEASON EVALUATED
BY MEANS OF THE OBSERVED STANDARD
STARS

	A	В	R	SD	N
V	-0.08251	1.01211	0.9993	0.03781	10
b-y	0.00459	0.99293	0.99709	0.01861	10
$m_1$	0.00262	0.99155	0.99218	0.02209	10
$c_1$	0.00488	0.99638	0.99846	0.01906	11
bt	0.11714	0.95874	0.99131	0.01821	5

the spectral type and the brightness of each star, but they were observed long enough to secure enough photons to get a S/N ratio  $N/\sqrt{(N)}$  such that the photometric precision is 0.01 mag in all cases.

A series of standard stars was also observed on each night so as to transform the data into the standard system. The reduction procedure was done with the numerical packages NABAPHOT (Arellano-Ferro & Parrao 1988) and DAMADAP (Parrao 2000, private communication) which reduce the data into a standard system, although for the bright standard stars some data were also taken from Blumberg & Boksenberg (2006). The chosen system was that defined by the standard values of Olsen (1983) and the transformation equations are those defined by Crawford & Barnes (1970) and by Crawford & Mander (1966). In these equations the coefficients D, F, H and L are the slope coefficients for (b-y),  $m_1$ ,  $c_1$  and  $\beta$ , respectively. B, J and I are the color term coefficients of V,  $m_1$ , and  $c_1$ . Those of the 1986 and 1989 seasons have been presented elsewhere (Peña et al. 2006; Peña & Peniche 1994, respectively).

Errors of the 2006 season were evaluated by means of the standard stars observed. These were calculated through the differences in magnitude and colors, as well as with a linear regression Y = A + B \* X and are presented in Table 1. Emphasis is made on the fact that there is a relatively large discrepancy in the V magnitude of HR8086, which was kept due to its large m1 and c1 values, which allow us to evaluate over a large range the color fits, V: (5.5,8.1); b-y: (0.0.8);  $m_1$ : (-0.1,0.67);  $c_1$ : (0.07,1.11) and  $\beta$ : (2.6, 2.9).

Table 2 lists the averaged photometric values of the seventy-five observed stars in the three seasons. Column 1 reports the id of the stars as listed by WEBDA (Paunzen & Mermilliod 2006); Columns 2 to 5 the Strömgren values (b-y),  $m_1$ , and  $c_1$ , re-

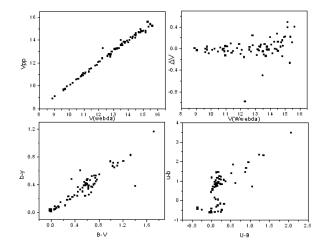


Fig. 1. Comparison of the  $uvby - \beta$  photometry with UBV from WEBDA.

spectively; Column 6, the  $\beta$ ; Columns 7 to 9 list the unreddened indexes  $[m_1]$ ,  $[c_1]$  and [u-b] derived from the observations. Column 10 lists the spectral types as reported by WEBDA from several sources and those derived from the Strömgren photometry.

## 4. COMPARISON OF THE DATA WITH THE LITERATURE VALUES

## 4.1. WEBDA

A comparison was made with the WEBDA com-However, since basically no previous Strömgren photometry had been done on this cluster, the comparison was made using the existing UBV photometry. The intersection of both photometric sets was constituted of 74 stars in the V range from 6 to almost 16 magnitude and in the B-V and U-B color indexes from -0.5 to 1.6 and 1.5 mag, respectively. In the V magnitude and B-V vs. b-y diagrams (Figure 1) only three stars (51,54,27) and (91,12,54), respectively, are openly discordant. There is a slight curvature in the  $\delta V$  difference above magnitude 15 which, in our opinion, is due most likely to the measurements of the photographic magnitudes rather than the photoelectric measurements. On the other hand, the u-b vs. U-B diagram shows a peculiar behavior towards the hotter stars. In view of the fact that our measurements are the results of three complete calibrations, and given the excellent results among them, we cannot explain this behavior.

## 4.2. Schneider's (1987) $uvby - \beta$ photometry

As was mentioned in the introduction, Schneider (1987) published a list of 19 measured stars in the

 ${\it TABLE~2}$   $uvby - \beta \ \ {\it PHOTOELECTRIC~PHOTOMETRY~OF~NGC~7063}$ 

	u	$voy - \beta$	PHOTO		11110	11101	OMETI	ti Or	NGC 1	000	
ID	$\langle V \rangle$	$\langle (b-y) \rangle$	$\langle m_1 \rangle$	$\langle c_1 \rangle$	$\langle bt \rangle$	$[m_1]$	$[c_1]$	[u-b]	MK	207	phtm
1	8.882	0.022	0.094	0.684	2.756	0.101	0.680	0.882	B9III	B9IV	В
2	9.638	0.028	0.095	0.802	2.766	0.104	0.796	1.004	B8Vn	AOV	
4	9.706	0.034	0.091	0.670	2.751	0.102	0.663	0.867	$_{ m B8V}$	B7V	В
5	10.248	0.043	0.131	0.959	2.863	0.145	0.950	1.240	B9.5V	AOV	В
6	10.819	0.077	0.148	1.057	2.883	0.173	1.042	1.387	A1V	A0VNN	В
7	10.858	1.166	0.771	0.389	2.605	1.144	0.156	2.444			
8	10.907	0.668	0.440	0.384	2.575	0.654	0.250	1.558			ъ
9 10	11.174 $11.774$	0.182 $0.355$	$0.145 \\ 0.141$	0.983 $0.421$	2.837 $2.641$	0.203 $0.255$	0.947 $0.350$	1.353 $0.859$			В
12	12.093	0.333	0.141	0.421	2.711	0.235 $0.237$	0.429	0.903			$^{\mathrm{AF}}$
14	12.104	0.223	0.184	0.755	2.791	0.255	0.710	1.221			AF
16	12.582	0.717	0.343	0.441	2.547	0.572	0.298	1.442			
18	13.274	0.391	0.134	0.344	2.671	0.259	0.266	0.784			
19	13.691	0.712	0.302	0.570	2.626	0.530	0.428	1.487			
20	13.545	0.482	0.081	0.289	2.569	0.235	0.193	0.663			
22	13.798	0.534	0.211	0.273	2.661	0.382	0.166	0.930			
25	14.149	0.735	0.231	0.096	2.438	0.466	051	0.881			
27 29	15.586 $9.071$	0.239 $0.672$	$0.528 \\ 0.471$	0.087 $0.316$	2.718 $2.566$	$0.604 \\ 0.686$	0.039 $0.182$	1.248 $1.554$	G9III		
30	9.938	0.549	0.301	0.310	$\frac{2.500}{2.557}$	0.477	0.182	1.139	G8IV		
31	10.114	0.068	0.145	0.977	2.858	0.167	0.963	1.297	Gorv		В
33	10.549	0.052	0.148	1.011	2.896	0.165	1.001	1.330			В
34	10.605	0.091	0.131	1.010	2.868	0.160	0.992	1.312			В
35	10.922	0.187	0.172	0.955	2.866	0.232	0.918	1.381			AF
36	11.097	0.091	0.179	1.032	2.874	0.208	1.014	1.430			В
37	11.050	0.237	0.178	0.689	2.736	0.254	0.642	1.149			AF
38	11.239	0.102	0.183	0.986	2.880	0.216	0.966	1.397			В
39 40	11.482 $11.534$	0.647 $0.148$	0.367 $0.190$	0.356 $0.931$	2.554 $2.828$	0.574 $0.237$	0.227 $0.901$	1.375 $1.376$			$^{\mathrm{AF}}$
43	12.400	0.148	0.190	0.300	2.592	0.742	0.135	1.618			Ar
44	12.621	0.248	0.096	0.857	2.787	0.175	0.807	1.158			В
45	12.759	0.741	0.519	0.167	2.527	0.756	0.019	1.531			
46	12.759	0.421	0.168	0.234	2.561	0.303	0.150	0.755			
47	12.971	0.366	0.023	0.735	2.716	0.140	0.662	0.942			В
48	13.208	0.500	0.209	0.445	2.600	0.369	0.345	1.083			
49	13.178	0.400	0.094	0.406	2.642	0.222	0.326	0.770			AF
50	13.222	0.229	0.141	0.926	2.925	0.214	0.880	1.309			В
51 52	13.275 $13.306$	$0.461 \\ 0.410$	0.217 $0.155$	0.255 $0.426$	2.650 $2.637$	$0.365 \\ 0.286$	0.163 $0.344$	0.892 $0.916$			
53	13.295	0.389	0.133	0.420	2.655	0.219	0.344	0.759			$^{\mathrm{AF}}$
54	13.999	0.379	0.167	0.378	2.576	0.288	0.302	0.879			
55	13.562	0.411	0.223	0.442	2.601	0.355	0.360	1.069			
56	13.848	0.470	0.270	0.235	2.615	0.420	0.141	0.982			
59	13.757	0.395	0.125	0.365	2.571	0.251	0.286	0.789			
60	13.844	0.448	0.240	0.314	2.601	0.383	0.224	0.991			
62	13.949	0.378	0.219	0.370	2.798	0.340	0.294	0.974			
66	14.007	0.402	0.173	0.341	2.619	0.302	0.261	0.864			
67 71	14.253 $14.315$	0.301 $0.528$	0.263 $0.175$	0.382	2.764 $2.707$	0.359	0.322	1.040			
$71 \\ 72$	14.315	0.366	0.175	$0.296 \\ 0.282$	2.707	$0.344 \\ 0.405$	$0.190 \\ 0.209$	0.878 $1.019$			
73	14.193	0.532	0.166	0.233		0.336	0.127	0.799			
74	14.559	0.344	0.252	0.332	2.699	0.362	0.263	0.987			
75	14.408	0.467	0.070	0.351	2.862	0.219	0.258	0.696			$^{\mathrm{AF}}$
76	14.580	0.292	0.413	0.243	2.758	0.506	0.185	1.197			
81	14.676	0.352	0.225	0.270	2.698	0.338	0.200	0.875			
82	14.640	0.389	0.221	0.375	2.755	0.345	0.297	0.988			
85 86	14.669	0.441	0.115	0.266	2.794	0.256	0.178	0.690			
86 88	14.975 $14.819$	0.259 $0.373$	0.399 $0.300$	$0.145 \\ 0.403$	2.661 $2.409$	0.482 $0.419$	0.093 $0.328$	1.057 $1.167$			
89	14.819 $14.740$	0.373	0.108	0.369	2.409	0.419 $0.265$	0.328 $0.271$	0.801			
91	15.234	0.479	-0.043	0.338	2.506	0.110	0.242	0.463			В
92	14.677	0.608	0.047	0.429	2.719	0.242	0.307	0.791			
93	14.796	0.222	0.417	0.383	2.786	0.488	0.339	1.315			
99	15.154	0.472	0.520	0.017	2.737	0.671	-0.077	1.265			
101	15.390	0.300	0.459	0.077	2.721	0.555	0.017	1.127			
102	14.809	0.521	0.164	0.317	2.379	0.331	0.213	0.874			
1086	11.818	0.474	0.175	0.440	2.657	0.327	0.345	0.999			
1127	10.943	0.316	0.168	0.452	2.671	0.269	0.389	0.927			
1127	10.955	0.306	0.151	0.442	2.667	0.249	0.381	0.879			
1398 1636	13.792 $12.554$	$0.690 \\ 0.765$	$0.574 \\ 0.447$	0.273 $0.202$	2.083 $2.558$	$0.795 \\ 0.692$	0.135 $0.049$	1.725 $1.433$			
j2	12.554 $14.587$	0.492	0.447	0.202	2.314	0.092 $0.292$	0.335	0.919			
	11.001	0.402	0.100	0.100	2.514	0.202	0.000	0.010			

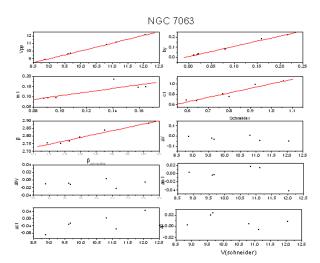


Fig. 2. Comparison between the data of the present paper and those of Schneider (1987).

 $uvby-\beta$  system. Hence, a direct comparison can be made. Figure 2 presents the results of this comparison; first, the comparisons in V, b-y,  $m_1$ ,  $c_1$  and  $\beta$  are plotted; the last frames show the difference between Schneider's minus present paper data versus V magnitude from Schneider. A linear fit to the direct comparison gives the coefficients for the linear regression Y = A + B \* X presented in Table 3.

As can be seen from both Table 3 and Figure 2, the correlation is adequate. We have not taken into consideration star 5 which they reported as a misidentification. Also, the poorness in the color indexes could have arisen from the small sample Schneider had and, most likely, the standard stars were taken accordingly. This can be seen from the small range for b-y,  $m_1$  and  $c_1$  values he considered. Since we were not restricted to early type stars, we have observed much larger ranges in the colors and, hence, we obtained more reliable indexes. Despite these arguments, the differences are within a few hundredths of magnitude, as shown in Table 3.

## 5. METHODOLOGY

As has already been mentioned (Peña et al. 2006), the most important parameter determined when studying the nature of a cluster is, beyond doubt, cluster membership which can be established taking advantage of the Strömgren photometry with calibrations made by Nissen (1988) based on calibrations of Crawford (1975, 1979) for the A and F stars, and of Shobbrook (1984) for early type stars. These calibrations have been already employed and described in previous analyses of open clusters (Peña

TABLE 3 LINEAR FIT BETWEEN PP DATA AND SCHNEIDER'S (1987)  $uvby - \beta$ 

	A	В	R	$\sigma$	N
V	-0.08521	1.01077	0.999	0.021	6
b-y	0.0088	1.0082	0.996	0.009	6
m	0.01455	0.90377	0.833	0.024	6
c	0.11518	0.8899	0.964	0.048	6
$\beta$	-0.2968	1.1027	0.981	0.011	6

& Peniche 1994). The determination of physical parameters such as effective temperature, surface gravity and luminosity has been done in the present study through the use of Strömgren photometric data reduced to the standard system, once corrected for interstellar extinction. If the photometric system is well-defined and calibrated, it will provide an efficient way to investigate physical conditions. A comparison with theoretical models, such as those of Lester, Gray, & Kurucz (1986, hereafter LGK86), allows a direct comparison of intermediate or wide band photometry measured from the stars with that obtained theoretically for early type stars. LGK86 calculated grids for stellar atmospheres for G, F, A, B and O stars for a solar abundance [Fe/H] = 0.00in a temperature range from 5500 K up to 50 000 K. The surface gravities vary approximately from the Main Sequence to the limit of the radiation pressure in 0.5 intervals in  $\log g$ . They also considered abundances of 0.1 solar and 0.001 solar. A comparison of the unreddened photometric indexes  $(b-y)_0$  and  $c_0$ obtained for each star with such models allows the determination of the effective temperature  $T_e$  and the surface gravity  $\log g$ .

The evaluation of the reddening was done by establishing, as was stated above, to which spectral class the stars belonged: early (B and early A) or late (late A and F stars) types; the later-class stars (later than G) were not considered in the analysis since no reddening determination calibration has yet been developed for MS stars. In order to determine the spectral type of each star the location of the stars in the  $[m_1]$  –  $[c_1]$  diagram was employed as a primary criterion. Further analyses were done following the prescriptions of Lindroos (1980) which merely confirmed our primary determination. In Table 2 the photometrically determined spectral class has been indicated. We point out the perfect agreement between these spectral types and those obtained spectroscopically and reported by WEBDA.

ID	E(b-y)	$(b-y)_0$	$m_0$	$c_0$	β	$V_0$	$M_V$	DM	DST	$[\mathrm{Fe}/\mathrm{H}]$	membership
75	0.329	0.138	0.169	0.285	2.862	12.990	7.370	5.63	134		NM
12	0.103	0.230	0.161	0.475	2.711	11.650	3.830	7.82	366	-0.08	NM
37	0.031	0.206	0.187	0.683	2.736	10.920	2.610	8.31	459		NM
35	0.112	0.075	0.206	0.933	2.866	10.440	1.960	8.48	496		NM
1	0.067	-0.045	0.114	0.671	2.756	8.590	-0.210	8.80	575		mbr
31	0.089	-0.021	0.172	0.960	2.858	9.730	0.870	8.86	592		mbr
14	0.067	0.156	0.204	0.742	2.791	11.810	2.850	8.96	621		mbr
53	0.104	0.285	0.126	0.377	2.655	12.850	3.870	8.98	626	-0.48	mbr
5	0.066	-0.023	0.151	0.946	2.863	9.960	0.930	9.03	640		mbr
33	0.065	-0.013	0.167	0.999	2.896	10.270	1.230	9.04	644		mbr
49	0.102	0.298	0.125	0.386	2.642	12.740	3.600	9.14	674	-0.53	mbr
34	0.106	-0.015	0.163	0.990	2.868	10.150	0.960	9.19	690		mbr
6	0.078	-0.001	0.171	1.042	2.883	10.480	1.070	9.41	763		mbr
2	0.066	-0.038	0.115	0.789	2.766	9.350	-0.160	9.51	799		mbr
40	0.040	0.108	0.202	0.923	2.828	11.360	1.790	9.58	823		mbr
38	0.122	-0.020	0.220	0.963	2.880	10.710	1.090	9.62	839		mbr
4	0.080	-0.046	0.115	0.655	2.751	9.360	-0.270	9.63	844		mbr
9	0.206	-0.024	0.207	0.944	2.837	10.290	0.650	9.64	848		mbr
36	0.100	-0.009	0.209	1.013	2.874	10.670	1.000	9.66	857		mbr
50	0.261	-0.032	0.219	0.876	2.925	12.100	1.500	10.60	1316		NM
44	0.286	-0.038	0.182	0.803	2.787	11.390	0.130	11.26	1788		NM
47	0.412	-0.046	0.147	0.657	2.716	11.200	-0.870	12.07	2592		NM

 ${\it TABLE~4}$  REDDENING AND UNREDDENED PARAMETERS OF NGC 7063

#### 6. RESULTS

The application of the above mentioned numerical packages gave the results listed in Table 4, in which the ID, the reddening, the unreddened indexes, the absolute magnitude, the DM and the distance, are listed. When histograms of the distances are drawn, as in Figure 3, one can see that most of the early type stars lie at a distance centered on 760 pc, but with a relatively small spread towards the higher values. If we restrict membership to the cluster to those stars within one sigma of the mean, we can conclude that most of the measured stars do belong to the cluster. With respect to the membership, we have determined as cluster members practically the same stars as Schneider (1987), although the sample in consideration is much larger in the present work (75 stars compared to his 10 stars). Membership is indicated in the last column of Table 4. We call attention to the fact that the two late type stars have been determined as members. W49 and W53, both of F type, are both metal-poor stars. It should be kept in mind, however, that these F stars have apparent magnitudes fainter than 13.2, whereas the cluster member A stars are one magnitude brighter and the early type stars belonging to the cluster, even brighter, all brighter than apparent

magnitude 12.0. W53 was measured in two seasons, 1986 and 1989 and both seasons gave, independently, large under-abundant metallicities. Hence, although the star counts were large enough to reach an adequate precision, in all cases their uncertainties are, necessarily, large. More data on these two stars are needed to settle this apparent paradox.

In order to reach later type stars we should measure fainter stars, which might be done through CCD photometry. In this sense, the values reported here will serve as secondary standards. At any rate, the conclusions on distance and age will not change. Going to fainter stars we will reach the F type stars and solve the puzzle established by the only two metal-poor stars which lie at the cluster distance.

Once the membership is established, age is determined after calculating the effective temperature of the hottest stars. Temperatures were determined by plotting the location of all stars on the theoretical grids of LGK86 once we had evaluated the unreddened colors (Figure 4) for a solar chemical composition. We have utilized the (b-y) vs.  $c_0$  diagrams which allow the determination of the temperatures with an accuracy of a few hundredths of degrees. The temperature for the hottest stars, W4, W47 and W01 are at around 13,000 K (log  $T_e = 4.114$ ).

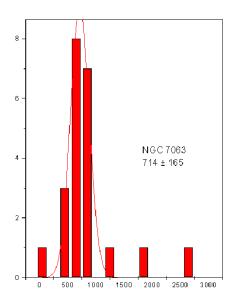


Fig. 3. Histogram of the distances (X axis, in parsecs) found for the B and A stars in the direction of NGC 7063. Continuous line is a Gaussian fit to the data. Its mean value and deviation are indicated.

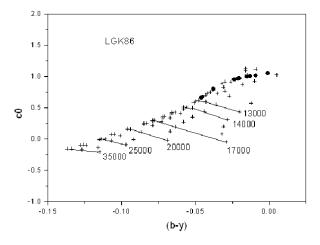


Fig. 4. Location of the unreddened points (dots) on the LGK86 grids.

Hence, given the calibrations of Meynet, Mermilliod, & Maeder (1993) for open clusters, a log age of 8.146 is found from the relation  $-3.6 \log T_e + 22.956$  valid in the range  $\log T_e$  between [3.98, 4.25].

Figure 5 shows a color-magnitude diagram of the NGC 7063 cluster considering only the new cluster members (filled circles) and two theoretical isochrones computed with a metallicity of [Fe/H]=0.049 (Z=0.02, X=0.73) for two ages of 95 Myr and 125 Myr (continuous lines). The theoret-

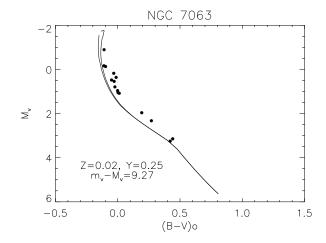


Fig. 5. Color-magnitude diagram of the NGC 7063 cluster considering only the new cluster members. The target stars are represented by filled circles. Two isochrones of 95 Myr (right continuous line) and 125 Myr (left continuous line) computed with Z=0.02 and Y=0.25 are shown. The distance modulus corresponds to that derived in the present paper.

ical isochrones were computed as explained in Fox Machado et al. (2006). In particular, they were calibrated from  $[T_e, \log(L/L_{\odot})]$  to  $(B-V, M_V)$  by using the Schmidt-Kaler (1982) calibration for magnitudes and the relationship between  $T_{\rm eff}$  and B-V of Sekiguchi & Fukugita (2000) for the colors. The observational data in the Strömgren photometric system were converted into the Johnson photometric system by using the transformation relations given by Turner (1990). Individual star reddenings were used to obtain the absolute magnitudes of the stars and an averaged distance modulus of 9.27 was considered. As can be seen in Figure 5 the isochrones match the observed colour-magnitude diagram well.

## 7. CONCLUSIONS

New  $uvby - \beta$  photoelectric photometry has been acquired and is presented for the open cluster NGC 7063. From the 75 observed stars in the relatively rich field, only a few were determined as early type stars, either B (15) or A (6). Using the calibration to determine reddening and distance for these types of stars, a cluster distance of 714 pc has been determined. Unreddened indexes in the LGK86 grids allowed us to determine the effective temperature of the hottest stars as 13000K.

WEBDA reports the following for NGC 7063: a distance of 689 pc (a distance modulus of 9.47 mag), a reddening E(B-V) of 0.091 mag, and a log age of 7.977; on the other hand, Schneider (1987) reports

a distance of  $635\pm30$  pc and a color excess E(B-V)=0.08 mag; these results are quite concordant with our findings: a mean distance of  $722\pm105$  pc, which corresponds to a distance modulus of 9.27 and a reddening,  $E(b-y)=0.091\pm0.039$  mag which, through the relationship of E(b-y)=0.7\*E(B-V), yields 0.13 mag, in coarse agreement with the literature. The log age we determined, given the youth of the member stars, is 8.146.

We would like to thank the staff of the OAN for their assistance in securing the observations. This work was partially supported by Papiit IN108106 and Conacyt through grants 3925E, E130-3059 and collaboration programs with the CSIC (Spain) which allowed reciprocal visits. Typing and proofreading were done by J. Orta, and J. Miller, respectively. C. Guzmán and A. Díaz assisted us in the computing. This research has made use of the Simbad databases operated at CDS, Strasbourg, France; NASA ADS Astronomy Query Form and the WEBDA database, operated at the Institute for Astronomy of the University of Vienna.

### REFERENCES

Arellano-Ferro, A., & Parrao, L. 1988, Reporte Técnico, 57 (Mexico: IA-UNAM)

Blumberg, R. E., & Boksenberg, A. 2006, The Astronomical Almanac (Washington: USNO)

Collinder, P. 1931, Ann. Obs. Lund, 2, 1

Crawford, D. L. 1975, AJ, 80, 955

\_\_\_. 1979, AJ, 84, 185

Crawford, D. L., & Barnes, J. V. 1970, AJ, 75, 978

Crawford, D. L., & Mander, J. 1966, AJ, 71, 114

Fox Machado, L., Pérez Hernández, F., Suárez, J. C., Michael, E., & Lebreton, Y. 2006, A&A, 446, 611

Hoag, A. A., & Applequist, L. 1965, ApJS, 12, 215

Hoag, A. A., Johnson, H. L., Iriarte, B., Mitchell, R. I., Hallam, K. L., & Sharpless, S. 1961, Publ. US Naval Obs. Second Ser., 17, 345

Johnson, H. L., Hoag, A. A., Iriarte, B., Mitchell, R. I., & Hallam, K. L. 1961, Lowell Obs. Bull., 5, 133

Lindroos, K. P. 1980, Stockholms Obs., Rep., 17, 68

Lester, J. B., Gray, R. O., & Kurucz, R. I. 1986, ApJ, 61, 509 (LGK86)

Meynet, G., Mermilliod, J. C., & Maeder, A. 1993, A&AS, 98, 477

Nissen, P. 1988, A&A, 199, 146

Olsen, E. H. 1983, A&AS, 54, 55

Paunzen, E., & Mermilliod, J. C. 2006, WEBDA; A Site Devoted to Stellar Clusters in the Galaxy and the Magellanic Clouds; (Vienna: Institute of Astronomy of the University of Vienna), http://www.univie.ac.at/webda/

Peña, J. H., & Peniche, R. 1994, RevMexAA, 28, 139 Peña, J. H., Peniche, R., Garrido, R., Paparo, M., & García-Cole, A. 2006, RevMexAA, submitted

Schmidt-Kaler, Th. 1982, in Landolt Börnstein New Series, Group VI, Vol. 2b, Stars and Stars Clusters, ed. K. Schaifers & H. H. Voigt (Berlin: Springer-Verlag), 14

Schneider, H. 1987, A&AS, 67, 55

Sekiguchi, M., & Fukugita, M. 2000, AJ, 120, 1072

Shobbrook, R. R. 1984, MNRAS, 211, 659

Svoupoulus, S. N. 1962, ApJ, 136, 788

Turner, D. G. 1990, PASP, 102, 1331

L. Fox Machado: Instituto de Astronomía, Universidad Nacional Autónoma de México, Apdo. Postal 877, 22860 Ensenada, B. C., Mexico (lfox@astrosen.unam.mx).

R. Garrido: Instituto de Astrofísica de Andalucía, Camino Bajo de Huétor 50, Granada E-18008, Spain (garrido@iaa.es).

J. H. Peña: Instituto de Astronomía, Universidad Nacional Autónoma de México, Apdo. Postal 70-264, México, 04510 D. F., México (jhpena@astroscu.unam.mx).